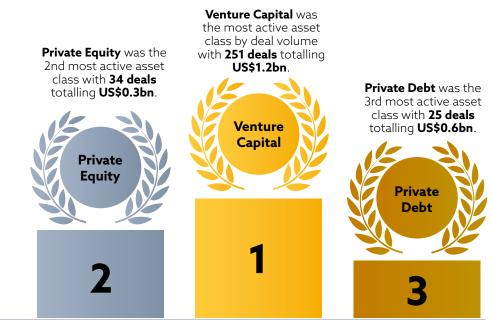
# West Africa Snapshot: The Region in Numbers

### PRIVATE CAPITAL ACTIVITY IN WEST AFRICA, 2022-2023

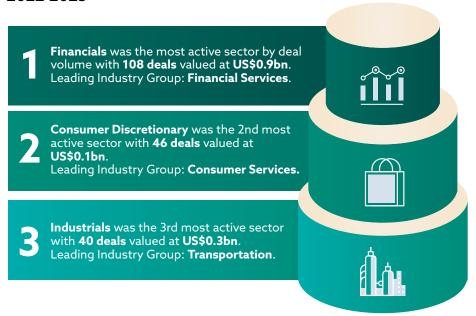
# Top 3 Countries in Private Capital Deal Activity in West Africa, 2022-2023 Top 3 Countries in Private Capital Deal Activity in West Africa, 2022-2023 Venture Capital was the most active asset.



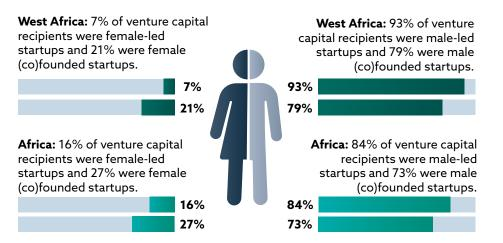




# Top 3 Sectors in Private Capital Deal Activity in West Africa, 2022-2023



### Gender Diversity in Venture Capital in West Africa, 2023



## Tech Focus in Private Capital Deal Activity in West Africa, 2022-2023

# 210 deals

Technology and tech-enabled businesses in West Africa received US\$1.2bn of private capital investment across 210 deals.

Representing 66% of total investments in the region.

### Private Capital Exit Volume in West Africa, 2022-2023

